

GENERAL PURPOSE PLASTIC SILICON RECTIFIER

EM513 - EM518

DO-41P Axial Plastic Package



ABSOLUTE MAXIMUM RATINGS AND ELECTRICAL CHARACTERISTIC: (Ratings at $T_a = 25^{\circ}$ C unless specified otherwise, single phase, half wave, 60Hz, resistive

or inductive load. For capacitive load, derate current by 20%)

Description	Symbols	EM513	EM516	EM518	Units
Maximum Peak repetitive reverse voltage	V _{RRM}	1600	1800	2000	Volts
Maximum RMS Voltage	V _{RMS}	1120	1260	1400	Volts
Maximum DC Blocking Voltage	V _{DC}	1600	1800	2000	Volts
Maximum Average Forward Rectified Current 0.375" (9.5mm) Lead Length at T_L =75°C	I _(AV)	1.0			Amp
Peak Forward Surge Current, 8.3ms single half-sine-wave superimposed on rated load (JEDEC method)	I _{FSM}	I _{FSM} 30			Amp
Maximum Forward Voltage at 1.0A and 25°C	V _F	1.1		Volts	
Maximum Reverse Current at Rated DC Blocking Voltage Ta=25°C T_A =100°C	I _R	5.0 500		µAmp	
Typical Junction Capacitance (Note 1)	Cj	15		pF	
Typical Thermal Resistance (Note 2)	R _{eja}	50		°C/W	
Operating Junction Temperature Range	Тj	-55 to +150		°C	
Storage Temperature Range	Tstg	-55 to +150			°C

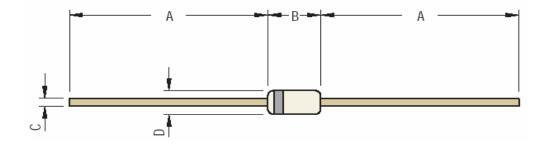
NOTES:

1. Measured at 1 MH_{z} and applied reverse voltage of 4.0 V $_{\text{DC.}}$

2. Thermal resistance from Junction to Ambient 0.375" (9.5mm) lead length PCB Mounted

EM513 - EM518

DO-41P Axial Plastic Package



DO-41P Axial Plastic Package

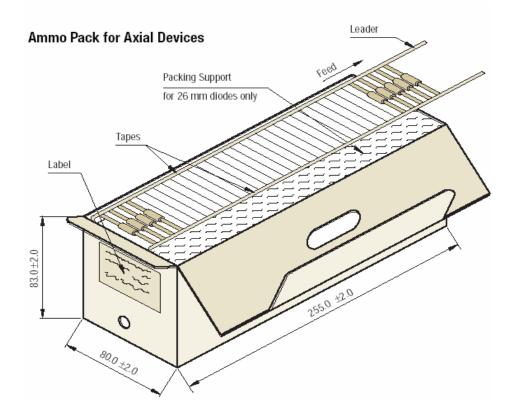
DIM	Min	Max
A	25.40	
В	4.20	5.20
С	0.70	0.90
D	2.00	2.70

All Dimensions are in mm



EM513 - EM518

DO-41P Axial Plastic Package



All Dimensions are in mm

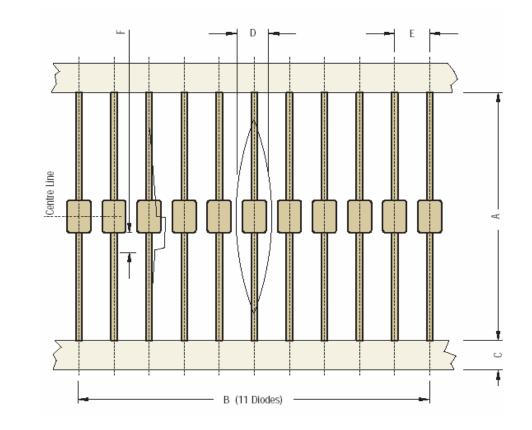
Packaging Information

Package/	Packaging Type	Std. Packing	Inner Carton		Outer Carton			
Case Type		Qty	Qty	Size L x W x H	Gross Weight	Qty	Size L x W x H	Gross Weight
				(cm)	(Kg)		(cm)	(Kg)
DO-41P	T&A	5,000	5K	27 x 8 x 14	1.96	45K	46 x 35 x 25	17.5

T & A: Tape and Ammo Pack

EM513 - EM518

DO-41P Axial Plastic Package



DO-41P 52 mm Tape				
DIM	Min	Max		
А	50.0	54.0		
В	95.0	105.0		
С	5.60	6.50		
D		1.5R		
Ш	9.50	10.50		
F		1.25		

All Dimensions are in mm

i

i

TAPE SPECIFICATIONS

- 1. 300 mm (Min) leader tape on every roll.
- 2. No. of empty places allowed 0.25% without consecutive empty places.
- 3. Ends of leads shall normally not protrude beyond the tapes.
- 4. Components shall be held sufficiently in the tape or tapes so that they can not come free in normal handling.

DO-41P Axial Plastic Package

Component Disposal Instructions

- 1. CDIL Semiconductor Devices are RoHS compliant, customers are requested to please dispose as per prevailing Environmental Legislation of their Country.
- 2. In Europe, please dispose as per EU Directive 2002/96/EC on Waste Electrical and Electronic Equipment (WEEE).

Customer Notes

Disclaimer

The product information and the selection guides facilitate selection of the CDIL's Semiconductor Device(s) best suited for application in your product(s) as per your requirement. It is recommended that you completely review our Data Sheet(s) so as to confirm that the Device(s) meet functionality parameters for your application. The information furnished in the Data Sheet and on the CDIL Web Site/CD are believed to be accurate and reliable. CDIL however, does not assume responsibility for inaccuracies or incomplete information. Furthermore, CDIL does not assume liability whatsoever, arising out of the application or use of any CDIL product; neither does it convey any license under its patent rights nor rights of others. These products are not designed for use in life saving/support appliances or systems. CDIL customers selling these products (either as individual Discrete Semiconductor Devices or incorporated in their end products), in any life saving/support appliances or systems or applications do so at their own risk and CDIL will not be responsible for any damages resulting from such sale(s).

CDIL strives for continuous improvement and reserves the right to change the specifications of its products without prior notice.



CDIL is a registered Trademark of **Continental Device India Limited** C-120 Naraina Industrial Area, New Delhi 110 028, India. Telephone + 91-11-2579 6150, 4141 1112 Fax + 91-11-2579 5290, 4141 1119 email@cdil.com www.cdilsemi.com